
### Thankful

INSTRUCTIONS: Fill in the circle next to the things you are thankful for. Answers will vary.



### What Is Hiding?

INSTRUCTIONS: Use the key as a guide to find and circle the hidden item





BIBLE STORY SUMMARY: • Ten men with a skin disease cried

out to Jesus to help them. • Jesus told them to go show themselves to the prices. • As they went, Jesus healed ten men with a skin disease. • One man came back to thank Jesus and give praise to God.

KEY PASSAGE: Isalah 53:4-5 BIG PICTUREQUESTION:

 Why did God create people? God created people to love Him and give Him glory.

FAMILY DISCUSSION STARTERS: • What would it be like to have a disease where you have to stay away from people? • How would it feel to be healed? • Whom did the man put his faith in yo that he was save?

FAMILY ACTIVITY: • Start a family gratitude journal. Record a few items you are thankful for each day. • Challenge each family member to explain faith. Looku up the Greek word for faith using an online Bible

tool. Read the definition.

Lieway KibS APP

hool Activity Page

Unit 22 · Session 3

Jesus Healed a Man

Who Was Lame

· Jesus healed a man who could not

 The man picked up his mat and walked like Jesus told him to do.

• The religious leaders were angry

that Jesus healed on the Sabbath

created people to love Him and

FAMILY DISCUSSION STARTERS: • What did Jesus do for the man that

the man could not do for himself?

What does lesus do for us that we

Whom did the man who couldn't

 If possible, go swimming in a pool as a family. Review the Bible story

rest as family. Read Mark 2:23-28.

DOWNLOAD the

LIFEWAY KIDS APP

Talk about what Jesus meant in

cannot do for ourselves?

walk have faith in?

FAMILY ACTIVITY:

as you swim. • Plan a day of intentional Sabbath

verse 27.

Kids

and said He was God's Son. KEY PASSAGE: Isaiah 53:4-5

BIG PICTURE QUESTION: • Why did God create people? God

give Him glory.

BIBLE STORY SUMMARY:

walk.



**Match the Shadows** 

# What Helps People See?



Preschool Activity Pages Unit 22 • Session 2 Jesus Healed a Woman and a Girl

BIBLE STORY SUMMARY: • Jairus begged Jeus to come to his house and heal his daughter. • On His way to Jairus' house, a woman who was sick touched Jeus' dothes and was healed. Jairus' daughter died, but Jesus brought her back to life. • Jeus healed a woman and brought a gift back to life.

KEY PASSAGE: Isaiah 53:4-5 BIG PICTURE QUESTION:

 Why did God create people? God created people to love Him and give Him glory.

FAMILY DISCUSSION STARTERS:
Why did Jairus come to Jesus?
Why did the woman reach out and touch Jesus?
How did Jesus show His power?

Whom did the woman and Jairus
 have faith in?

FAMILY ACTIVITY:

Play a game of tag as a family. Talk about how Jesus' "tag" heals.
Pray as a family for people you know who are sick or suffering. Be sure to also pray for their relationship with God.

## LifeWay KIDS APP

#### Preschool Activity Pages Unit 22 • Session 4 Jesus Healed a Man Who Was Blind

BIBLE STORY SUMMARY:

Jesus put mud on the eyes of a man who could not see.
The man could see when he washed

his eyes like Jesus told him to do. • Jesus healed a man who could not see. • The man believed in Jesus and

 The man believed in Jesus and worshiped Him.
 KEY PASSAGE: Isaiah 53:4-5

BIG PICTURE QUESTION: • Why did God create people? God created people to love Him and

give Him glory. FAMILY DISCUSSION STARTERS:

How did people see God's power through the man who had been born blind?
How does sin keep us from seeing

what is true about God?
Whom did the man who couldn't see have faith in?

FAMILY ACTIVITY: • Put on old clothes and find some

rut on oid ciotnes and nina some mud or make some mud to play in. Review the Bible story and talk about how Jesus healed different people in different ways.



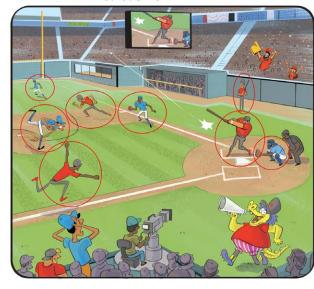
### GOSPEL PROJECT,

**Preschool Activity Page Answers** *Preschool Leader Guide* © 2020 LifeWay OK to Print

**Instructions:** Use as a reference in Introduce the Story.

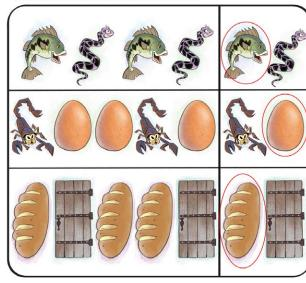
### Who Is on the Team?

INSTRUCTIONS: Circle the baseball players playing in the game.



### **Good Gifts**

INSTRUCTIONS: Look at the pattern in each row and circle which comes next.



#### Preschool Activity Pages Unit 23 • Session 1 The Sermon on the Mount

BIBLE STORY SUMMARY: • Jesus taught people about God's kingdom.

Jesus taught that people who believe in Him live differently than people who do not.
The people were amazed at Jesus' teaching.

KEY PASSAGE: John 14:26

 BIG PICTURE QUESTION:
 What did Jesus teach when He was on earth? Jesus taught about God and His kingdom.

FAMILY DISCUSSION STARTERS: • Talk about specific ways Jesus said in His sermon believers should live. • Is living the way Jesus described easy or hard? Who will help us live the way God wants us to live?

#### FAMILY ACTIVITY:

Read Matthew 5:3-10 as a family from several different versions of the Bible. Put some of it in your own words to help understanding.
Talk about ways people live and why your family lives in a certain way. Examples include going to church or putting others first.



#### Preschool Activity Pages Unit 23 • Session 3 Jesus Taught About

Prayer

BIBLE STORY SUMMARY: • Jesus taught people how to pray. • Jesus said to pray boldly and not give up. • Jesus said God is a good Father who gives good gifts to His

children.

BIG PICTURE QUESTION: • What did Jesus teach when He was on earth? Jesus taught about God and His kingdom.

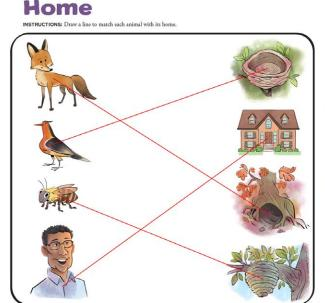
FAMILY DISCUSSION STARTERS: • What is easy about prayer? What is hard?

What are things you can pray about?
How do we know God is a good Father?

FAMILY ACTIVITY: • Memorize the Lord's Prayer as a

family. • This week when your child asks you something over and over, remind him that while you may grow weary of his requests, God never does. Urge him to pray in that way and do likewise yourself.





### That's Silly!

INSTRUCTIONS: Draw an X over the things that do not belong in the picture.



#### Preschool Activity Pages Unit 23 - Session 2 The Cost of Following Jesus

BIBLE STORY SUMMARY: • Jesus taught that following Him is not easy. • Jesus said we must be willing to give up everything to follow Him.

 Jesus wanted people to choose carefully and think about the cost before following Him.

KEY PASSAGE: John 14:26 BIG PICTURE QUESTION:

 What did Jesus teach when He was on earth? Jesus taught about God and His kingdom.

 FAMILY DISCUSSION STARTERS:
 Why did Jesus say following Him is hard? Can you think of ways that this is true?

Who can help us follow Jesus?
Who gave up His own life to rescue people from sin?

#### FAMILY ACTIVITY:

Build a tower as a family. Read Luke 14:28-30. Talk about what is means to count the cost.
Share with your kids something that you have given up to follow Jesus. Talk about how Jesus has shown you He is worth it.



Preschool Activity Pages Unit 23 • Session 4 Jesus Taught About Possessions

BIBLE STORY SUMMARY: • Jesus said that life is not about what

you own. • Jesus taught people not to worry. • Jesus said God will give you what you need.

KEY PASSAGE: John 14:26

 BIG PICTURE QUESTION:
 What did Jesus teach when He was on earth? Jesus taught about God and His kingdom.

FAMILY DISCUSSION STARTERS:

 What are some possessions we may love too much?
 What are some ways we can be more giving as a family?
 How did Jesus give to us?
 How can we make Jesus our greatest treasure?

FAMILY ACTIVITY: • Visit a wildflower meadow or a

 Visit a windower meadow of a flower garden. Read Luke 12:27-28 as you look at the flowers.
 Pick a time frame for family members to evaluate their possessions. Donate items to a homeless shelter, dothes closet, or another ministry.

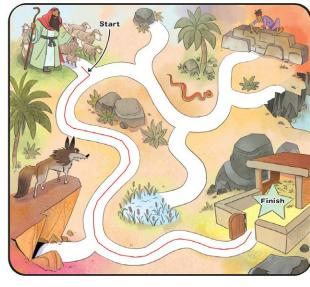
LifeWay Kids LIFEWAY KIDS APP



**Preschool Activity Page Answers** *Preschool Leader Guide* © 2020 LifeWay OK to Print **Instructions:** Use as a reference in Introduce the Story.

### **Follow the Shepherd**

INSTRUCTIONS: Complete the maze to get the sheep safely to the pen



#### Preschool Activity Pages Unit 23 · Session 5 The Good Shepherd

BIBLE STORY SUMMARY:

 Jesus told a story about sheep and a shepherd. Jesus said God's people are like

sheep. Jesus is the Good Shepherd who gives up His life for the sheep.

#### KEY PASSAGE: John 14:26 BIG PICTURE OUESTION

• What did Jesus teach when He was on earth? Jesus taught about God and His kingdom.


FAMILY DISCUSSION STARTERS: How are we like sheep?
How did lesus show He is the Good Shepherd?

 How does it feel to know no one can take you "out of Jesus' hand"?

#### FAMILY ACTIVITY: Research fun facts about sheep and

shepherds as a family. If possible, arrange to see sheep in person. Talk about how we are like sheep and Jesus is our Good Shepherd. Join friends and play a game where family members close their eyes and must guess who is talking. Talk about how Jesus said His sheep know His voice.





# Sink or Float? Answers will vary.

INSTRUCTIONS: Draw an X over the items you think will sink in water. Circle the items you think will float in water.



#### Preschool Activity Pages Unit 24 · Session 1 Jesus Calmed a Storm

#### BIBLE STORY SUMMARY:

- Jesus fell asleep as He and His disciples were in a boat on the sea. · All of a sudden, a storm came.
- The disciples were scared and woke up Jesus, asking Him to save them.
- · Jesus spoke and calmed the storm.

#### KEY PASSAGE: Psalm 40:5 BIG PICTURE QUESTION:

• Why did Jesus perform miracles? Jesus performed miracles to show He is the Son of God.

- FAMILY DISCUSSION STARTERS: • What did Jesus say to His friends
- after He calmed the storm? • What are some things that make you afraid?
- How did Jesus show His disciples that He is the Lord?

### FAMILY ACTIVITY

- Set up a sprinkler and a small wading pool. Invite friends over to play out the Bible story.
- Calm nerves from stormy weather this week by reminding children
- that Jesus is Lord of all creation.



#### non Activity Pau Unit 24 · Session 3 Jesus Walked on Water BIBLE STORY SUMMARY: • His disciples got in a boat to cross the sea while Jesus went to pray. · In the middle of the night, Jesus walked on water to the boat. · Peter started walking on the water to Jesus. · Peter started to sink when he started to worry about the wind. Jesus rescued Peter. KEY PASSAGE: Psalm 40:5 BIG PICTURE QUESTION: • Why did Jesus perform miracles? Jesus performed miracles to show He is the Son of God. FAMILY DISCUSSION STARTERS: • What was unusual about the way Jesus walked to His friends? What happened when Peter started looking around instead of at Jesus? • How did Jesus show that we can trust Him?


#### FAMILY ACTIVITY:

• Visit a pool as a family. Try to walk on water. Talk about the miracle of Jesus walking on water. • Walk around your neighborhood. Pray sentence prayers for your neighbors as you walk.

DOWNLOAD the LifeWay Kids LIFEWAY KIDS APP 25

INSTRUCTIONS: Count the items in each row and write the number in the box.

**How Many?** 



#### chool Activity Page Unit 24 · Session 2 Jesus Fed a Crowd

#### BIBLE STORY SUMMARY: Jesus told His disciples to feed a huge crowd of people

 The only food was a boy's lunch of five loaves and two fish. Jesus took the loaves and fish, and Jesus fed the crowd. Everyone ate until they were full with 12 baskets of leftovers.

### **KEY PASSAGE:** Psalm 40:5

BIG PICTURE QUESTION: • Why did Jesus perform miracles? Jesus performed miracles to show He is the Son of God.

#### FAMILY DISCUSSION STARTERS Why was Jesus feeding the crowd

of people a miracle? • How did Jesus show He cared How due jesus show the calculation about the people?How does Jesus give us what we need the most?

### FAMILY ACTIVITY

 Invite neighbors over for a dinner including bread and fish. Tell the Bible story as you cat. • Pray together as a family for God to meet a specific need. Rejoice together when He does! Rejoice together when He does!


#### DOWNLOAD the Kids LIFEWAY KIDS APP





### **Which Is Different?**

INSTRUCTIONS: Circle the item in each row that is different from the others.



#### Preschool Activity Pages Unit 24 · Session 4 Jesus Showed His Glory

#### BIBLE STORY SUMMARY:

• Jesus showed His glory to Peter, Jesus showed His glory to Peter, James, and John.
Jesus' face started shining, and His clothes were bright white.
Jesus talked with Moses and Elijah.
The disciples heard God the Father speak from a cloud.

#### KEY PASSAGE: Psalm 40:5 BIG PICTURE QUESTION:

Why did Jesus perform miracles? Jesus performed miracles to show He is the Son of God.

 FAMILY DISCUSSION STARTERS:
 Would you react like Peter, James, and John if you saw what they saw? How is Jesus like us? How is He different from us?
What do you look forward to most about Jesus' returning and making all things new?

 FAMILY ACTIVITY:
 Read Bible stories about Moses and Elijah. Explain that they no longer lived on earth when they were ralking with Jesus in the Bible story.
 Read Mark 9:3. Gather white linear output the storement white linens and compare their brightness.





**Preschool Activity Page Answers** Preschool Leader Guide © 2020 LifeWay OK to Print